

# **Evaluating Patient Preferences of Patient Information Leaflets**

# Fatima Bashir, PharmD Candidate Andrea Wooley, PharmD and Radhika Devraj, PhD

# BACKGROUND

- ♦ Patient information leaflets serve as a vital communication tool between healthcare providers, pharmaceutical manufacturers, and patients.
- While patient information leaflets have proven to be a valuable resource, challenges such as information overload, language barriers, and limited health literacy still exist.
- ♦ Infographic PILs use pictures and condensed text to improve understanding and interest.
- ♦ Future research should focus on innovative ways to make medication guides more patient-friendly to improve patient comprehension and adherence.

## **OBJECTIVE**

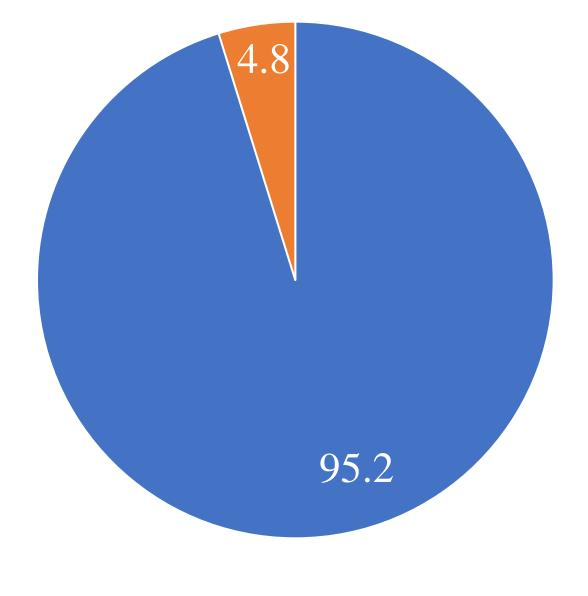
To compare and assess infographic PILs and conventional PILs based on the 4 C's: cosmetics, convenience, content, and credibility.

#### METHODS

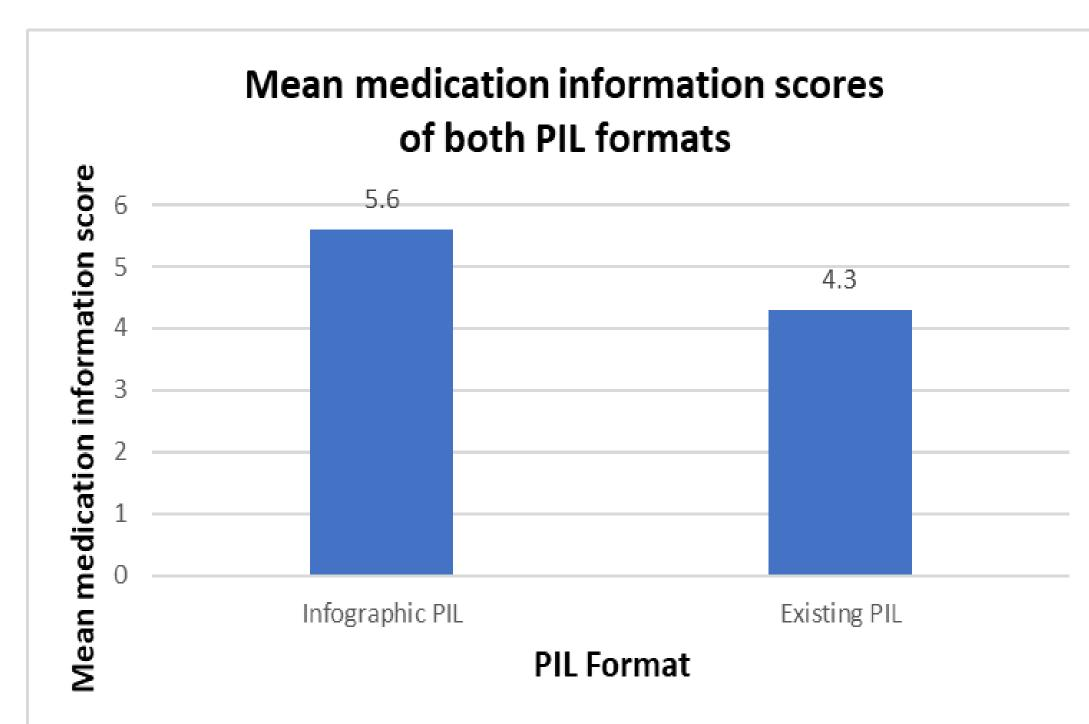
- Participants: 62 participants were randomly selected at Medicate Pharmacy.
- ♦ Intervention: Participants were randomized to receive PILs in two forms; existing or infographic.
- ◇ Participants in control (existing PILs) and intervention
   (infographic PILs) groups were randomly assigned to 1 of 4
   PILs (atorvastatin, lisinopril, metformin, and sertraline).
- ◇ Participants answered 6 medication information questions, and were then given both PIL formats to compare based on the 4
   C's.

## RESULTS

- ♦ The majority of participants preferred infographic PILs, and there was a statistically significant difference in preference rates between infographic and existing PILs.
- ♦ 95.2% preferred infographic compared to 4.8% for existing PIL as shown in Figure 1 below.



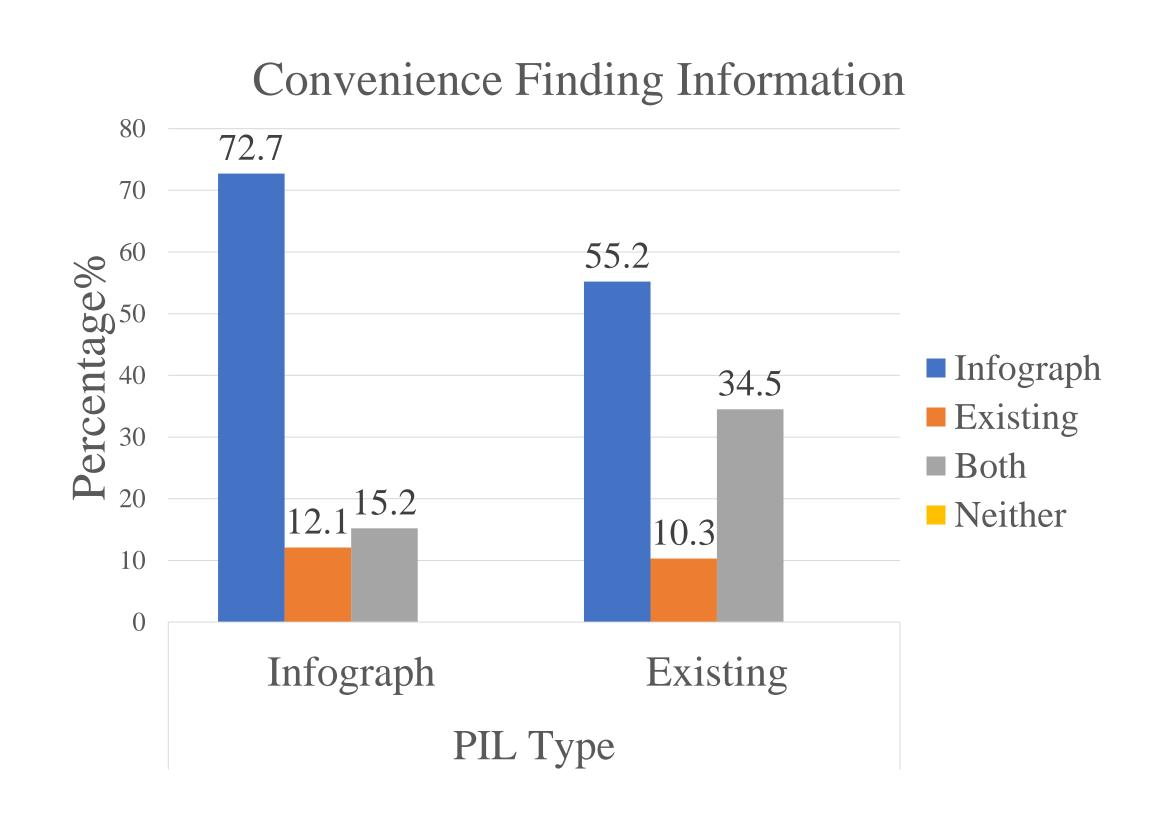
- Infographic Existing PIL
- ♦ Age, gender, education level, and health literacy are demographic characteristics that did not have statistically significant correlation with preferences for PIL formats.
- ◇ Participants who received existing and infographic PIL forms had significantly different drug information scores, according to statistical analysis.
- ♦ Participants who received infographic PILs had a considerably higher mean drug information score than those who received standard forms as shown in Figure 2 below.



- ♦ Participants favored the infographic PILs for cosmetics, convenience, content, and credibility.
- ♦ A majority of participants preferred to get PILs in printed form instead of digital mode.
- ♦ Due to the pharmacy's high patient retention rate, there were difficulties in recruiting participants.

# DISCUSSION

- ♦ The study's conclusions are consistent with other studies,
   emphasizing the benefit of infographic patient information
   leaflets (PILs) for increasing preference and comprehension.
- ◇ Past studies show graphic and eye-catching PILs helps
   patients understand information before making decisions. 9
- ♦ Figure 3 below shows that participants with both existing and infographic PILs found the infographic more convenient.



♦ The findings shows the significance of using tailored communication strategies to meet the various requirements and preferences of patients.

#### REFERENCES

- Moore JE, Millar BC. Improving COVID-19 vaccine-related health literacy and vaccine uptake
  in patients: Comparison on the readability of patient information leaflets of approved
  COVID-19 vaccines. Journal of clinical pharmacy and therapeutics. 2021 Dec;46(6):1498-500.
  https://doi.org/10.1111/jcpt.13453
- 9. Wittink H, Oosterhaven J. Patient education and health literacy. Musculoskeletal Science and Practice. 2018 Dec 1;38:120-7. https://doi.org/10.1016/j.msksp.2018.06.004 R